

Environmental Product Declaration



In accordance with ISO 14025 and UNE-EN 15804:2014+A2:2019 for:

ECOPact Prime: H20, H25, ARTEVIA HDOS 330, H25 AGILIA, H30 AGILIA and HYDROMEDIA.

FROM

LAFARGEHOLCIM



Programme:

The International EPD® System, www.environdec.com

Programme operator:

EPD International AB

EPD registration number:

S-P-06547

Publication date:

2022-08-03

Valid until:

2027-08-01

An EPD should provide current information and may be updated if conditions change. The stated validity is therefore subject to the continued registration and publication at www.environdec.com







General information

Programme information

Programme:	The International EPD® System
	EPD International AB
Address:	Box 210 60
	SE-100 31 Stockholm
	Sweden
Website:	www.environdec.com
E-mail:	info@environdec.com

CEN standard EN 15804 serves as the Core Product Category Rules (PCR)
Product category rules (PCR): PCR 2019:14 Construction Products. Version 1.11, c-PCR-003 Concrete and concrete elements (EN 16757). Version 2019-12-20.
PCR review was conducted by: The Technical Committee of the International EPD® System. See www.environdec.com/TC for a list of members.
Review chair: Claudia A. Peña. The review panel may be contacted via the Secretariat info@environdec.com
Independent third-party verification of the declaration and data, according to ISO 14025:2006:
□ EPD process certification ⊠ EPD verification
Third party verifier:
TECNALIA R&I Certificación S.L. Auditor: Cristina Gazulla Santos Accredited by: ENAC. Accreditation no.125/C-PR283
Procedure for follow-up of data during EPD validity involves third party verifier:
⊠ Yes □ No

The EPD owner has the sole ownership, liability, and responsibility for the EPD.

EPDs within the same product category but from different programmes may not be comparable. EPDs of construction products may not be comparable if they do not comply with EN 15804. For further information about comparability, see EN 15804 and ISO 14025.





Company information

Owner of the EPD: LAFARGEHOLCIM SPAIN.

Avenida de Manoteras 20 Edif. Tokyo 1ªplanta. 28050 Madrid (Spain).

https://www.lafargeholcim.es/

Contact: LAFARGEHOLCIM ESPAÑA

Telephone: 34 912 13 31 00

Email: marketing.spain@lafargeholcim.com

<u>Description of the organisation:</u> LafargeHolcim is one of the world leaders in building materials and solutions with activity in four business segments: cement, aggregate, concrete solutions and products in the field of construction. Its ambition is to lead the industry towards reducing carbon emissions and moving towards low carbon construction. With the strongest R&D area in the industry, the company seeks to promote the development and marketing of high-quality and sustainable building materials and solutions for its customers around the world.

LafargeHolcim has five cement factories in Spain with an installed capacity of seven million tons per year, 20 concrete plants, a mortar plant, a plant for the preparation of alternative fuels from waste, four terminals and two distribution centers, where about 700 employees work. The company is distinguished by having the first Laboratory with an exclusive area of alternative fuels and the first Research and Development Center for New Concrete and Mortars. LafargeHolcim contributes to global development by making significant efforts in innovation, which materialize in the creation of safe, sustainable and high-performance materials and solutions that respond to customer challenges

Product-related or management system-related certifications:

LafargeHolcim has implemented ISO 9001 and ISO 14001 management systems.

Name and location of production site(s):

Since the products included in the EPD are new in the market, primary data related to product composition has been gathered from first production tests in 2020. The results are valid for the product produced in all the manufacturing plants of LafargeHolcim in Spain.

Product information

<u>Product name:</u> ECOPact Prime: H25, H30, H25 AGILIA, H30 AGILIA, ARTEVIA HDOS 330 and HYDROMEDIA.

<u>Product description:</u> LafargeHolcim is a leading manufacturer and supplier of high quality concrete and mortar, and has projects and activities on road and network, collective housing. Concrete and mortar production is a specific process: depending on the nature and quantity of each of the components (cement, aggregates, water, additives), it will have different characteristics. Once manufactured, the ready-mixed concrete/mortar is a fresh product, which must be transported and used quickly on local markets, and under optimal conditions.

LafargeHolcim's concretes and mortars offer an outstanding combination of product quality and performance. All products manufactured are high quality concretes and mortars, characterised by their extraordinary capacity and high finish.





The products are a ready-mixed concrete/mortar, and the ranges included are structural concretes, except ECOPact Prime Artevia HDOS H330, which is used in continuous paving and flooring, and ECOPact Prime Hydromedia which is a draining concrete.

See more product properties in www.lafargeholcim.es/ecopact-hormigon-sostenible

UN CPC code: 375 Articles of concrete, cement and plaster.

LCA information

<u>Functional unit:</u> One m3 of ready-mix of concrete/mortar which fulfills the requirements of technical performance for construction for a reference service life of 100 years. Ready-mix concrete for structural applications has a strength of 25 to 30 MPa, while ready-mix concrete for surface paving must be applied with a dosage of 325 to 330 kg/m³

Type of concrete	Strength (MPa)	Cement dosage (kg/m³)	Density (kg/m³) ¹	Standard
ECOPact Prime H25	25	Not applicable	2322,17	UNE-EN 12390- 3:2020
ECOPact Prime H30	30	Not applicable	2322,20	UNE-EN 12390- 3:2020
ECOPact Prime H25 AGILIA	25	Not applicable	2315,00	UNE-EN 12390- 3:2020
ECOPact Prime H30 AGILIA	30	Not applicable	2320,00	UNE-EN 12390- 3:2020
ECOPact Prime ARTEVIA HDOS 330	Not applicable	330	2303,93	RD 470/2021, Spain
ECOPact Prime HYDROMEDIA	Not applicable	325	2024,60	RD 470/2021, Spain

- For product references that have MPa: the use is structural.
- For the product references that do not have MPa: the use is in paving and flooring (they do not have the "strength" data, in MPa, because they are not structural and are not characterised by their compression).

Reference service life: 100 years (as functional by the manufacturer) and recommended in c-PCR for structural concrete.

<u>Time representativeness:</u> the data inventory of the LCA study presented is a new product and data for a complete year is not available yet. The residual electricity mix is from Spain in 2018². The amount used of raw materials (cement, water, gravel stone) has been obtained from the recipe and first tests in Papiol, Valencia and Alcobendas manufacturing plant in 2019. Energy consumption, waste production, pollutant emissions and transport distance (in A2 and A4) have been obtained from Alcobendas, Valencia and Papiol manufacturing plants in 2019 (from the first of January 2019 to the 31st of December 2019) since the production process is the same for the different concrete products manufactured in the plants. The composition of the

PAGE 4/19

¹ UNE-EN 12350-6:2020. Testing fresh concrete - Part 6: Density

https://www.aib-net.org/sites/default/files/assets/facts/residual-mix/2018/AIB 2018 Residual Mix Results v1_1.pdf



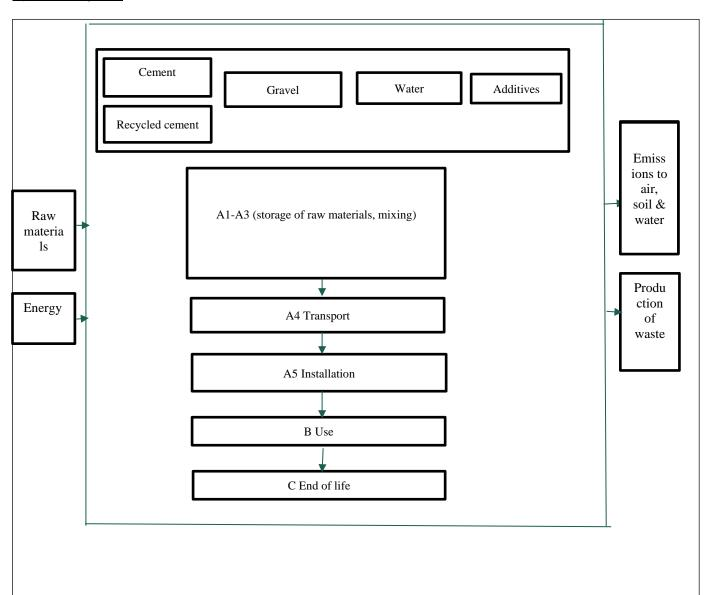


specific cement used for each product has been obtained also directly from the manufacturing plants and therefore corresponds to reality.

<u>Database(s)</u> and <u>LCA</u> software used: generic data on the impact per unit of matter or energy have been taken to determine emissions per kg of matter, kWh of energy or tkm transported. These data have been obtained from the Ecoinvent database version 3.8. (updated in <2 years) and Simapro 9.3. The impact models used are those indicated in UNE-EN 15804:2014+A2:2019.

<u>Description of system boundaries:</u> Cradle to grave and Module D (A+B+C+D)

System diagram:



More information: www.lafargeholcim.es





- Technical support for the implementation of the EPD: Marcel Gómez Consultoría Ambiental.
- The modularity principle, as well as the polluter-payer principle have been followed.
- Cut off rules: according to EN 15804 a minimum of 95% of total inflows (mass and energy) per module are included and more than 99% of the inflows are accounted for.
- Allocation procedure: where necessary (energy and water consumption, waste production) an allocation based in volume has been used.
- The next processes have not been included since its impact is not significant:
 - o Environmental impact from infrastructure, construction, production equipment, and tools that are not directly consumed in the production process.
 - o Personnel-related impacts, such as transportation to and from work.
 - o Research and development activities.
 - o Long-term emissions.

Modules functional, geographical scope, share of specific data (in GWP-GHG indicator) and data variation:

	Product stage		Construction process stage		Use stage			Er	nd of li	fe sta	ge	Resource recovery stage					
	Raw material supply	Transport	Manufacturing	Transport	Construction installation	Use	Maintenance	Repair	Replacement	Refurbishment	Operational energy use	Operational water use	De-construction demolition	Transport	Waste processing	Disposal	Reuse-Recovery-Recycling- potential
Module	A 1	A2	А3	A4	A5	В1	B2	В3	В4	B5	В6	В7	C1	C2	C3	C4	D
Modules functional	Х	Х	Х	Х	Х	Х	Х	Х	Х	Х	Х	Х	Х	Х	Х	Х	Х
Geography	ES	ES	ES	ES	ES	ES	ES	ES	ES	ES	ES	ES	ES	ES	ES	ES	ES
Specific data used	More than 99% specific data is used in the EPD.		-	-	-	-	-	-	-	-	-	-	-	-			
Variation – products	Less t		inside o	of every g	roup of	-	-	-	-	-	-	-	-	-	=	-	-
Variation – sites		Les	ss than 1	0 %		-	-	-	-	-	-	-	-	-	-	-	-

A1-A3 Product stage

 A1 Raw materials supply: this module takes into account the extraction and processing of raw materials and the energy that is produced prior to the manufacturing process under study. The product uses ECOPlanet III/B 42.5N cement, which contains 70% recycled cement, since a significative amount of clinker has been replaced by sludge.





- A2 Transport: this module includes the transport of the different raw materials from the manufacturer to the factory. The distance and type of concrete truck for each raw material has been introduced.
- A3 Manufacturing: this module includes the consumption of energy and water used during the manufacturing process, as well as the transport and management of the factory-produced waste. The manufacture of concreate or mortar consists mainly of a mixing process of different components.

A4-A5 Construction process stage

A4 Transport

PARAMETER	VALUE/DESCRIPTION
Fuel type and consumption of vehicle or vehicle type used for transport e.g. long distance truck, boat, etc	Truck of 16- 32 tn. Fuel consumption: 43 L/100 Km
Distance	Truck: 10,3 km
Capacity utilisation (including empty returns)	% according to Ecoinvent database
Bulk density of transported products*	See table in LCA information section
Volume capacity utilisation factor	1

A5 Construction/Installation

The product is directly transferred from the truck to the construction site

PARAMETER	VALUE/DESCRIPTION
Auxiliary materials for installation	No auxiliary material used
Use of water	Not used
Use of other resources	No other resource consumption
Quantitative description of the type of energy (regional mix) and the consumption during the installation process	Not used
Wastage of materials on the building site before waste processing, generated by the product's installation (specified by type)	Product losses (2%)

• **B Use stage:** the products fix CO₂ by carbonatation during the use phase (B1), and do not require maintenance (B2), repair (B3), replacement (B4), refurbishment (B5), operational energy use (B6) or operational water use (B7) during its Reference Service Life.

CO₂ fixed by carbonatation of cement during the use phase has been included as required in c-PCR, following the methodology explained in EN 16757³.

PAGE 7/19

³ UNE-EN 16757:2018. Sustainability of construction works - Environmental product declarations - Product Category Rules for concrete and concrete elements





$$CO2\ uptake = k * \left(\frac{\sqrt{t}}{1000}\right) * Utcc * C * Dc$$

Where:

K:K factor, mm of carbonatation/year^{0,5}

Utcc: maximum theorical uptake in g CO₂/Kg of cement

C:cement content in kg/m³ of concrete

Dc: degree of carbonation

A hypothesis is made where only one face of one m³ of concrete is in contact with air, being the other 3 faces not in contact with air.

C End of life stage

- C1 Deconstruction/demolition: the use of diesel during the demolition process has been included.
- C2 Transport to waste processing: the model use for the transportation (see A4, transportation to the building site) is applied.
- C3 Waste processing for reuse, recovery and/or recycling: the product is 89% recycled⁴.
- o C4 Disposal: the product is 11% landfilled.

PARAMETER	VALUE/DESCRIPTION
Collection process specified by type	The product is collected mixed with construction waste
Recovery system specified by type	89% recycling
Disposal specified by type	11% landfill
Assumptions for scenario development (e.g. transportation)	16-32 tn truck. Fuel consumption: 25 l/100 Km Distance: 50 km

D Reuse-Recovery-Recycling potential

The product is recycled in 89%³. As a consequence, the module D has been calculated, where the results of recycled content that the product already includes has been taken into account. The avoided product is considered crushed gravel.

_

² https://ec.europa.eu/eurostat/documents/2995521/9629294/8-04032019-BP-EN.pdf/295c2302-4ed1-45b9-af86-96d1bbb7acb1





Content information

EcoPact Prime H25

Product components	Weight, kg	Post-consumer material, weight-%	Renewable material, weight-%
CEM ECOPlanet III/B 42,5N	275-325	70,00	0
Gravel	1800-1900	0	0
Water	150-170	0	0
Additves	1-10	0	0
TOTAL	2322,17	9,04	0

EcoPact Prime H30

Product components	Weight, kg	Post-consumer material, weight-%	Renewable material, weight-%
CEM ECOPlanet III/B 42,5N	300-350	70,00	0
Gravel	1800-1900	0	0
Water	150-170	0	0
Additives	1-10	0	0
Total	2322,20	9,75	0

EcoPact Prime H25 Agilia

Product components	Weight, kg	Post-consumer material, weight-%	Renewable material, weight-%
CEM ECOPlanet III/B 42,5N	275-325	70,00	0
Gravel	1600-1800	0	0
Water	150-200	0	0
Additives	1-8	0	0
TOTAL	2315	9,07	0

EcoPact Prime H30 Agilia

Product components	Weight, kg	Post-consumer material, weight-%	Renewable material, weight-%
CEM ECOPlanet III/B 42,5N	300-350	70,00	0
Gravel	1700-1800	0	0
Water	160-190	0	0
Additives	1-8	0	0
TOTAL	2320	9,9	0





EcoPact Prime Artevia HDOS 330

Product components	Weight, kg	Post-consumer material, weight-%	Renewable material, weight-%
CEM ECOPlanet III/B 42,5N	300-350	70,00	0
Gravel	1700-1800	0	0
Water	150-170	0	0
Additives	1-5	0	0
TOTAL	2303,93	9,72	0

EcoPact Prime Hydromedia

Product components	Weight, kg	Post-consumer material, weight-%	Renewable material, weight-%
CEM ECOPlanet III/B 42,5N	300-350	70,00	0
Gravel	1600-1800	0	0
Water	60-100	0	0
Additives	1-5	0	0
Total	2024,60	11,29	0

During the life cycle of the product any hazardous substance listed in the "Candidate List of Substances of Very High Concern (SVHC) for authorization" has not been used in a percentage higher than 0,1% of the weight of the product.

Environmental Information- results are by m³ of product

Estimated impact results are only relative statements which do not indicate the end points of the impact categories, exceeding threshold values, safety margins or risks.

These results are valid for the next products since their impact differs less than 10%. A representative virtual product has been chosen, showing the highest results found per stage and per environmental impact category among the analyzed products.





ECOPact Prime H30, H25, H25 AGILIA, H30 AGILIA, ARTEVIA HDOS 330 and HYDROMEDIA

Potential environmental impact – mandatory indicators according to UNE-EN 15804:2014+A2:2019

Indicator	Unit						Resu	ilts pe	r fun	ctiona	al unit	:				
		Manufacture	Manufacture Construction Use							End	of life		Module			
		A1-A3	A4	A5	B1	B2	В3	В4	В5	В6	B7	C1	C2	С3	C4	D
Climate change - Fossil	kg CO2 eq	1,32E+02	1,70E+00	3,21E+00	-1,85E- 01	0	0	0	0	0	0	8,69E+00	1,76E+01	0,00E+00	6,00E-01	- 9,26E+00
Climate change - Biogenic	kg CO2 eq	1,82E-01	7,26E-04	4,05E-03	0,00E+00	0	0	0	0	0	0	3,26E-03	1,60E-02	0,00E+00	3,45E-04	-1,67E-01
Climate change - Land use and LU change	kg CO2 eq	4,46E-02	1,79E-05	1,05E-03	0,00E+00	0	0	0	0	0	0	8,67E-04	7,04E-03	0,00E+00	2,04E-05	-1,78E-02
Climate change	kg CO2 eq	1,32E+02	1,70E+00	3,22E+00	-1,85E- 01	0	0	0	0	0	0	8,69E+00	1,76E+01	0,00E+00	6,01E-01	- 9,45E+00
Ozone depletion	kg CFC11 eq	1,42E-05	5,25E-07	4,03E-07	0,00E+00	0	0	0	0	0	0	1,86E-06	4,08E-06	0,00E+00	1,25E-07	-2,53E-07
Acidification	mol H+ eq	4,58E-01	4,22E-03	1,22E-02	0,00E+00	0	0	0	0	0	0	9,03E-02	5,00E-02	0,00E+00	6,18E-03	-4,47E-02
Eutrophication, freshwater	kg P eq	3,13E-03	1,13E-06	6,57E-05	0,00E+00	0	0	0	0	0	0	2,88E-05	1,26E-04	0,00E+00	2,13E-06	-7,40E-04
Eutrophication, marine	kg N eq	1,28E-01	6,41E-04	3,63E-03	0,00E+00	0	0	0	0	0	0	3,99E-02	9,93E-03	0,00E+00	2,69E-03	-8,27E-04
Eutrophication, terrestrial	mol N eq	1,42E+00	7,10E-03	4,01E-02	0,00E+00	0	0	0	0	0	0	4,38E-01	1,11E-01	0,00E+00	2,95E-02	-4,49E-02
Photochemical ozone formation	kg NMVOC eq	4,16E-01	2,59E-03	1,18E-02	0,00E+00	0	0	0	0	0	0	1,20E-01	4,26E-02	0,00E+00	8,21E-03	-8,65E-03
*Resource use, minerals and metals	kg Sb eq	2,34E-04	9,60E-08	6,01E-06	0,00E+00	0	0	0	0	0	0	4,47E-06	6,24E-05	0,00E+00	2,89E-08	-1,20E-04
*Resource use, fossils	MJ	1,33E+03	3,13E+01	3,52E+01	0,00E+00	0	0	0	0	0	0	1,19E+02	2,67E+02	0,00E+00	8,00E+00	- 1,40E+02
*Water use	m3 depriv.	3,56E+01	-4,57E- 03	7,32E-01	0,00E+00	0	0	0	0	0	0	1,87E-01	8,13E-01	0,00E+00	3,23E-03	- 2,25E+01

^{*} Disclaimer: The results of this Environmental Impact Indicator should be used with caution as the uncertainties of these results are high or as there is limited experience with the Indicator.
* The additional environmental indicators of EN 15804:2012+A2:2019 are not stated in this EPD.





Use of resources

Indicator	Unit						Resu	ılts pe	r fun	ctiona	ıl unit					
		Manufacture	Constr	uction			Us	se					End o	of life		Module
		A1-A3	A4	A5	B1	В2	В3	В4	В5	В6	В7	C1	C2	С3	C4	D
Use of renewable primary energy, excluding the resources of non-renewable primary energy used as a raw materials	MJ	2,72E+02	4,80E-02	5,54E+00	0,00E+00	0	0	0	0	0	0	6,70E-01	3,82E+00	0,00E+00	3,35E-02	-1,75E+01
Use of renewable primary energy used as raw materials	MJ	0,00E+00	0,00E+00	0,00E+00	0,00E+00	0	0	0	0	0	0	0,00E+00	0,00E+00	0,00E+00	0,00E+00	0,00E+00
Total use a renewable primary energy (primary energy and resources of renewable primary energy used as raw materials)	MJ	2,72E+02	4,80E-02	5,54E+00	0,00E+00	0	0	0	0	0	0	6,70E-01	3,82E+00	0,00E+00	3,35E-02	-1,75E+01
Use of non-renewable primary energy, excluding the resources of non-renewable primary energy used as a raw materials	MJ	1,34E+03	3,33E+01	3,58E+01	0,00E+00	0	0	0	0	0	0	1,27E+02	2,83E+02	0,00E+00	8,49E+00	-1,48E+02
Use of non-renewable primary energy used as raw materials	MJ	0,00E+00	0,00E+00	0,00E+00	0,00E+00	0	0	0	0	0	0	0,00E+00	0,00E+00	0,00E+00	0,00E+00	0,00E+00
Total use of non-renewable primary energy (primary energy and resources of renewable primary energy used as raw materials)	MJ	1,34E+03	3,33E+01	3,58E+01	0,00E+00	0	0	0	0	0	0	1,27E+02	2,83E+02	0,00E+00	8,49E+00	-1,48E+02
Use of secondary materials	kg	2,33E+02	0,00E+00	4,66E+00	0,00E+00	0	0	0	0	0	0	0,00E+00	0,00E+00	0,00E+00	0,00E+00	0,00E+00
Use of renewable secondary fuels	MJ	0,00E+00	0,00E+00	0,00E+00	0,00E+00	0	0	0	0	0	0	0,00E+00	0,00E+00	0,00E+00	0,00E+00	0,00E+00
Use of non-renewable secondary fuels	MJ	0,00E+00	0,00E+00	0,00E+00	0,00E+00	0	0	0	0	0	0	0,00E+00	0,00E+00	0,00E+00	0,00E+00	0,00E+00
Net use of fresh water	m ³	1,38E+00	8,60E-05	2,83E-02	0,00E+00	0	0	0	0	0	0	6,80E-03	3,02E-02	0,00E+00	1,71E-04	-5,76E-01





Waste production and output flows

Waste production

Indicator	Unit		Results per functional unit													
		Manufacture	Constr	Construction Use									Module			
		A1-A3	A4	A5	B1	B2	В3	B4	B5	В6	B7	C1	C2	С3	C4	D
Hazardous waste disposed	kg	1,71E-03	8,24E-05	5,44E-05	0	0	0	0	0	0	0	3,26E-04	6,97E-04	0,00E+00	2,02E-05	-2,62E-04
Non-hazardous waste disposed	kg	4,75E+01	1,29E-03	5,79E+00	0	0	0	0	0	0	0	1,59E-01	1,40E+01	0,00E+00	2,38E+02	-3,07E+00
Radioactive waste disposed	kg	4,56E-03	2,24E-04	1,43E-04	0	0	0	0	0	0	0	8,23E-04	1,80E-03	0,00E+00	5,52E-05	-6,14E-04

Other output flows

Indicator	Unit		Results per functional unit													
		Manufacture	Constr	Construction Use								End	Module			
		A1-A3	A4	A 5	B1	B2	В3	B4	B5	В6	B7	C1	C2	С3	C4	D
Components for re-use	kg	0,00E+00	0,00E+00	0,00E+00	0,00E+00	0,00	0,00	0,00	0,00	0,00	0,00	0,00	0,00E+00	0,00	0,00E+00	0,00E+00
Materials for recycling	kg	0,00E+00	0,00E+00	0,00E+00	0,00E+00	0,00	0,00	0,00	0,00	0,00	0,00	0,00	1,92E+03	0,00	0,00E+00	0,00E+00
Materials for energy recovery	kg	0,00E+00	0,00E+00	0,00E+00	0,00E+00	0,00	0,00	0,00	0,00	0,00	0,00	0,00	0,00E+00	0,00	0,00E+00	0,00E+00
Exported Energy, electricity	MJ	0,00E+00	0,00E+00	0,00E+00	0,00E+00	0,00	0,00	0,00	0,00	0,00	0,00	0,00	0,00E+00	0,00	0,00E+00	0,00E+00
Exported Energy, thermal	MJ	0,00E+00	0,00E+00	0,00E+00	0,00E+00	0,00	0,00	0,00	0,00	0,00	0,00	0,00	0,00E+00	0,00	0,00E+00	0,00E+00





Potential environmental impact - additional mandatory indicators

Indicator	Unit						Resu	lts pe	r fund	ctiona	l unit					
		Manufacture	nufacture Construction Use End of life								Module					
		A1-A3	A4	A5	B1	В2	В3	В4	В5	В6	В7	C1	C2	С3	C4	D
Global warming (GWP10	00a)* kg CO2 eq	1,38E+02	1,69E+00	3,33E+00	-1,85E-01	0	0	0	0	0	0	8,59E+00	1,74E+01	0,00E+00	5,89E-01	-8,99E+00

^{*}This indicator includes all greenhouse gases in Total Climate Change but excludes removals and emissions of biogenic carbon dioxide as well as biogenic carbon stored in the product. Therefore, this indicator is almost the same as the GWP indicator originally defined in EN 15804:2012+A1:2013.

Information on biogenic carbon content

	Results per functional unit	
Biogenic carbon content	Unit	Quantity
Biogenic carbon content in the product	kg C	0,00E+00
Biogenic carbon content in packaging	kg C	0,00E+00

Note: 1 kg biogenic carbon is equivalent to 44/12 kg CO₂





Interpretarion of results

As we can see in Table and Figure, the product stage (A1-A3) is the life cycle stage with the greatest impact for all the impact categories analyzed, representing between 93% (Eutrophication, freshwater) and 67% (Ozone depletion) of the total impact of the product life cycle.

The module (A4-A5) represents a low impact for all the impact categories analyzed. Transport (A4) represents between 0,03% (Eutrophication, freshwater) and 2,48% (Ozone depletion) of the total life cycle impact. On the other hand, A5-Installation stage represents 2% of the total impact for all impact indicators.

In relation to End of life stages (C1-C4), the impact of C1 is between 21% (Eutrophication, marine) and 1,46% (Abiotic depletion minerals). C2 Transport represents between 3,75% (Eutrophication, marine) and 20% for Ozone depletion. Finally, C4 Waste treatment represents an impact from 0,01% for Abiotic depletion minerals, and 1,45% for Eutrophication, marine.

Table. Potential impact on the environment of the life cycle of one m³ of product, in percentage.

Impact category	A1-A3	A4	A5	B1 - CO2 absorti on	C1	C2	C4
Global Warming	80,68%	1,04%	1,96%	-0,11%	5,31%	10,76%	0,37%
Ozone depletion	67,03%	2,48%	1,90%	0,00%	8,76%	19,24%	0,59%
Acidification	73,79%	0,68%	1,96%	0,00%	14,53%	8,05%	0,99%
Eutrophication, freshwater	93,34%	0,03%	1,96%	0,00%	0,86%	3,75%	0,06%
Eutrophication, marine	69,31%	0,35%	1,96%	0,00%	21,57%	5,36%	1,45%
Eutrophication, terrestrial	69,43%	0,35%	1,96%	0,00%	21,41%	5,41%	1,44%
Photochemical ozone formation	70,08%	0,44%	1,99%	0,00%	20,31%	7,18%	0,00%
Resource use, minerals and metals	76,18%	0,03%	1,96%	0,00%	1,46%	20,36%	0,01%
Resource use, fossils	74,33%	1,75%	1,96%	0,00%	6,64%	14,88%	0,45%

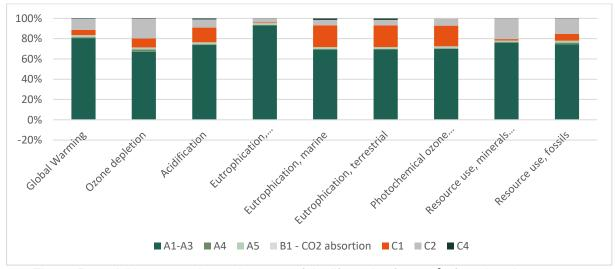


Figure. Potential impact on the environment of the life cycle of one m³ of product, in percentage.





Additional information

With the aim of achieving a positive contribution to nature and society, we develop our activity based on principles of sustainable development, through continuous improvement in our environmental behaviour and focused on these four fundamental principles: our Management System, control environmental impact, contribution to the circular economy and transparent relationship with the environment.

Registry of carbon footprint, compensation and CO₂ absorption projects of the Ministerio para la Transición Ecológica y el Reto Demográfico de España.



LafargeHolcim Spain has registered its carbon footprint in section a) of the Carbon footprint and commitment to reduce greenhouse gas emissions for the years 2016, 2017, 2018, 2019 and 2020.

The limits of the organization included in the calculation are: cement, concrete and mortar manufacturing activity carried out in all its facilities in Spain, central offices in Madrid and 63 production centers


Our commitment to the circular economy as the main way to take advantage of the waste life cycle

The transition from a linear economy to a circular economy is one of the environmental priorities of our business. Within our activity, our objective is to reuse the value of waste as resources, that is, to maximize its life cycle.

At LafargeHolcim, we achieve the transition to circularity by complementing the activity of Geocycle, a subsidiary of the Group that is dedicated to the pre-treatment of waste to turn it into fuel, and the cement factories that use it in their clinker production process (component cement base).







Proactive restoration of our quarries

At LafargeHolcim we have been working, for more than 30 years, for the restoration of our quarries with the aim of generating a net positive impact on biodiversity. We are committed to a participatory model of quarry rehabilitation in which the increase of biodiversity and natural capital is favoured.

Our restoration model serves as a lever for change on the critical problem of biodiversity loss and its potential to reverse its current negative trend. This work, key when it comes to creating shared value with the communities in which we operate, has been recognized in 2018 with the first second prize in the "Company and Biodiversity" category in the latest edition of the European Business Awards for the Environment, promoted by the Biodiversity Foundation.







Information related to Sector EPD

Individual EPD.

Differences versus previous versions

First version of EPD.

References

- General Programme Instruction of the International EPD® System. Version 3.01.
- ISO 14020:2000 Environmental labels and declarations General principles.
- ISO 14025:2010 Environmental labels and declarations Type III Environmental Declarations Principles and procedures.
- ISO 14040:2006 Environmental management Life Cycle Assessment Principles and framework.
- ISO 14044:2006 Environmental management Life Cycle Assessment Requirements and guidelines.
- UNE-EN 12350-6:2020. Testing fresh concrete Part 6: Density
- Real Decreto 470/2021, 29th June, Spain
- UNE-EN 12390-3:2020 Testing hardened concrete Part 3: Compressive strength of test specimens.
- PCR 2019:14 Construction products (EN 15804:A2) version 1.11.
- UNE-EN 15804:2014+A2:2019 Sustainability of construction works Environmental Product Declarations Core rules for the product category of construction products.
- c-PCR-003 Concrete and concrete elements (EN 16757).
- Lafarge-Holcim ECOPlanet CEM III/B 42,5N
 https://www.environdec.com/library/epd5727
 https://www.lafargeholcim.es/ecoplanet-cemento-sostenible
- The underlaying LCA report. Verision 3, july 2022





VERIFICATION STATEMENT CERTIFICATE

CERTIFICADO DE DECLARACIÓN DE VERIFICACIÓN

Certificate No. / Certificado nº: EPD04606

TECNALIA R&I CERTIFICACION S.L., confirms that independent third-party verification has been conducted of the Environmental Product Declaration (EPD) on behalf of:

TECNALIA R&I CERTIFICACION S.L., confirma que se ha realizado verificación de tercera parte independiente de la Declaración Ambiental de Producto (DAP) en nombre de:

> LAFARGEHOLCIM ESPAÑA Avd. Manoteras, 20 28050 MADRID - SPAIN

for the following product(s): para el siguiente(s) producto(s):

ECOPact Prime: Concretes H20, H25, ARTEVIA HDOS 330, H25 AGILIA, H30 AGILIA and HYDROMEDIA. ECOPact Prime: Hormigones H20, H25, ARTEVIA HDOS 330, H25 AGILIA, H30 AGILIA y HYDROMEDIA.

with registration number S-P-06547 in the International EPD® System (www.environdec.com) con número de registro S-P-06547 en el Sistema International EPD® (www.environdec.com)

it's in conformity with: es conforme con:

- ISO 14025:2010 Environmental labels and declarations. Type III environmental declarations.
- General Programme Instructions for the International EPD® System v.3.01.
- PCR 2019:14 Construction products (EN 15804:A2) v.1.11.
- c-PCR-003 Concrete and concrete elements (EN 16757).
- UN CPC 375 Articles of concrete, cement and plaster.

Issued date / Fecha de emisión: 03/08/2022 Update date / Fecha de actualización: 03/08/2022 Valid until / Válido hasta: 01/08/2027 Serial Nº / Nº Serie: EPD0460600-E



Carlos Nazabal Alsua Manager



This certificate is not valid without its related EPD.

El presente certificado está sujeto a modificaciones, suspensiones temporales y retiradas por TECNALIA R&I CERTIFICACION.
This certificate is subject to modifications, temporary suspensions and withdrawais by TECNALIA R&I CERTIFICACION.

El estado de vigencia del certificado puede confirmarse mediante consulta en www.tecnaliacertificacion.com



www.environdec.com